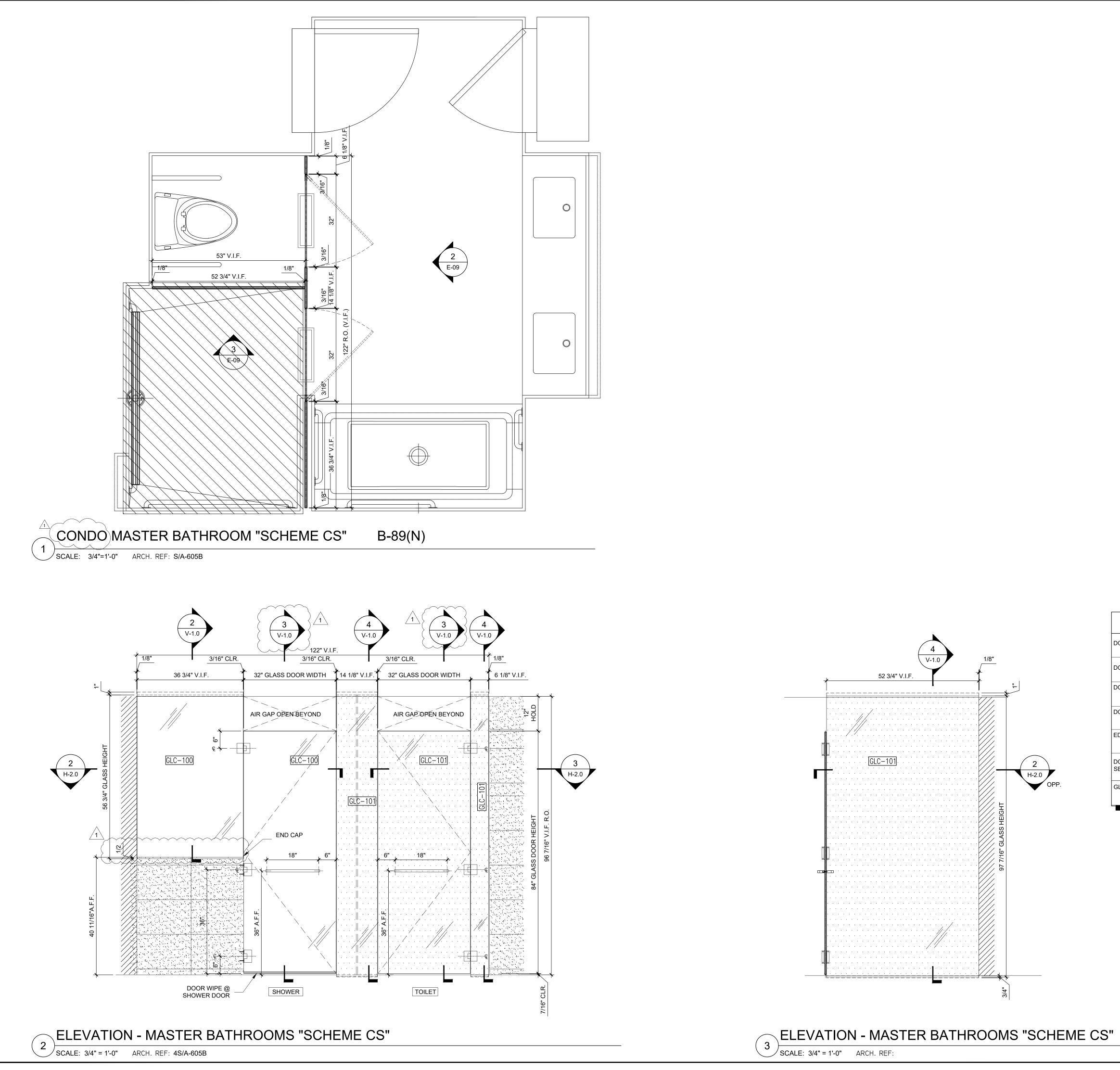


(4)

DOOR HINGE	CRL 180° GLASS-TO-GLASS VIENA SERIES HINGE (VIE180CH) IN POLISHED CHROME FINISH
DOOR PULL	CRL SQ18x18CH DOOR PULLS IN POLISHED CHROME FINISH
DOOR WIPE	CRL P661BR ULTRA CLEAR ONE-PIECE BOTTOM RAIL FOR 1/2" GLASS
EDGE SEAL	CRL TRANSLUCENT VINYL L-SEAL (SDTL)
DOOR JAMB SEAL	CRL SDTDFT2 TRANSLUCENT DOUBLE FIN SEAL WITH TAPE
GLR-01	1/2" LOW IRON TEMPERED GLASS
	W/ POLISHED EDGES @ SHOWER DOOR & SIDELITES

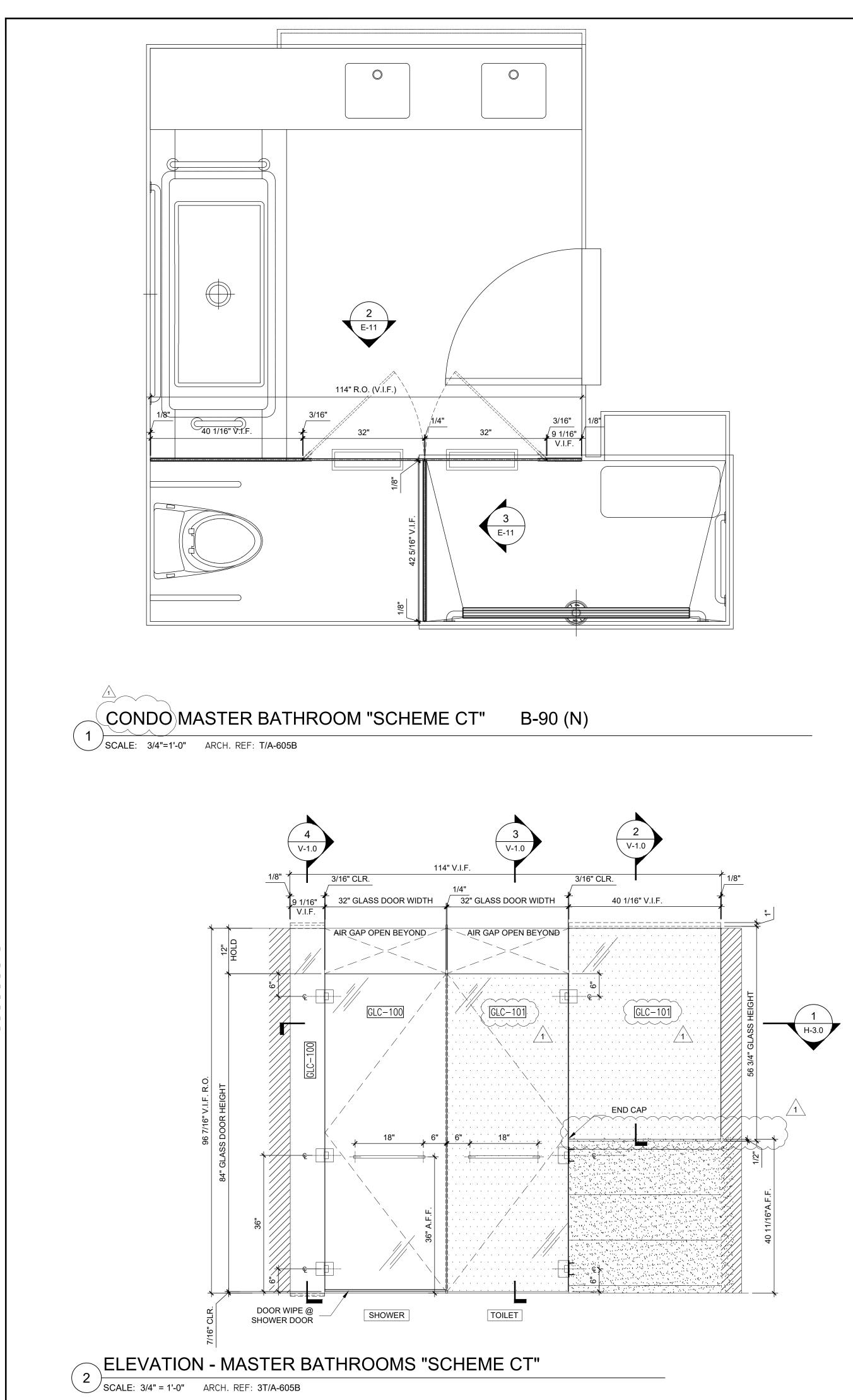
HARDWARE SET							
DOOR HINGE	CRL WALL MOUNTED VIENA SERIES HINGES (VIE037CH) IN POLISHED CHROME FINISH						
DOOR PULL	CRL SQ24x24CH DOOR PULLS IN POLISHED CHROME FINISH						
DOOR WIPE	CRL P661BR ULTRA CLEAR ONE-PIECE BOTTOM RAIL FOR 1/2" GLASS						
EDGE SEAL	CRL TRANSLUCENT VINYL L-SEAL (SDTL)						
DOOR JAMB	CRL SDTDFT2 TRANSLUCENT DOUBLE FIN SEAL						
	WITH TAPE						
GLC-100	1/2" CLEAR TEMPERED GLASS						
	W/ POLISHED EDGES @ SHOWER DOOR						

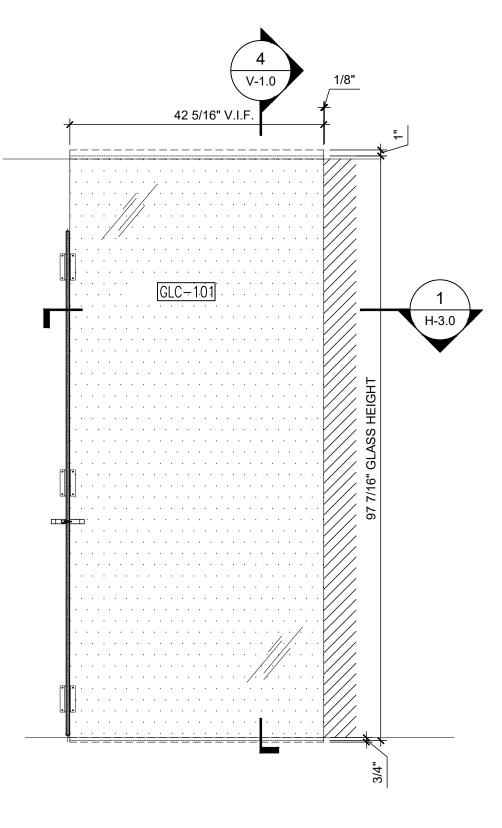
ESTABLISHED 1888	DAVID SHULDINER INC		ARCHITECTURAL, METAL, GLASS & MIRROR	35 IRVING AVENUE	BROOKLYN, NEW YORK 11237 T-718 386 5200 E-718 417 7504	
			ARCHITECI	36	BROOK T-718 35	
PROJE PROJEC PROJEC	CT NAI	ESS	S			
ARCHITI ARCHIT ARCHIT	HITE ECT ECT AL		SS	X #		
P:PHOI	ACTOR		FA	X #		
CONTR CONTR		ADD				
^{P:} PHOI	NE #		FA			
MBC-100	CLEAR MIRI	ROR				
MRC-101	" FROSTED N		MPLES			
(GLR-01)	"THICK LOW PER APPRO			MPERE	D GLAS	SS
(GLC-100)	" CLEAR TEM PER APPRO'					
(GLC-101)	" ACID-ETCHI PER APPRO'			GLASS		
NOTES	:					
INFORMATI AND SHALL DISCLOSED WRITTEN C SHULDINER ERRONEOU USING THE	NOT BE U IN WHOLE ONSENT O ASSUMES S WORK PE	ISED, C OR IN F DAVI NO RE	OPIED PART D SHU SPONS	, REPR WITHO LDINEF SIBILIT	ODUCE OUT R, INC. Y FOR	ED . AN`
CK.						
B						
z						
REVISION						
B.						
Ë						
.O						
		κ	$ \leq $	\leq	\leq	\leq
EN	ILARGI ELE	ed f Vat			D	
PROJECT	MANAGER					
PM drawn by DRAWN				ED BY:	₽V	
	вү #: Х					
	E: -					1
SHEE	T:	_		_		
	E	_()f	5		
			ノヽ			



[I							
	HARDWARE SET							
DOOR HINGE	CRL 180° GLASS-TO-GLASS VIENA SERIES HINGE (VIE180CH) IN POLISHED CHROME FINISH							
DOOR PULL	CRL SQ18x18CH DOOR PULLS IN POLISHED CHROME FINISH							
DOOR WIPE	CRL P661BR ULTRA CLEAR ONE-PIECE BOTTOM RAIL FOR 1/2" GLASS							
DOOR STOP	CRL SQUARE STYLE FRAMELESS SHOWER DOOR STOP (DSSQ1CH) IN POLISHED CHROME FINISH							
EDGE SEAL	CRL P120HJ POLYCARBONATE H-JAMB							
DOOR JAMB SEAL	CRL SDTDFT2 TRANSLUCENT DOUBLE FIN SEAL WITH TAPE							
GLC-100	1/2" CLEAR TEMPERED GLASS							
	W/ POLISHED EDGES @ SHOWER DOOR							

ESTABLISHED 1888		DAVID SHULDINER INC			ARCHITECTURAL, METAL, GLASS & MIRROR	35 IRVING AVENUE	BROOKLYN, NEW YORK 11237 T·718 386 5200 E·718 417 7504					
PF PF	PROJECT: PROJECT NAME PROJECT ADDRESS PROJECT ADDRESS											
A AF AF	RC RCHIT RCHI RCHI	TECT ECT TECT TEC1 TEC1				X #						
C CC P:	ON DNTF DNTF PHO	RACT TRA RACT RACT	CT OR OR			S						
MRC	-100 P	ES: 4" CLEAI OLISHEE 4" FROS S PER AI 2"THICK S PER AI) ALL TED MI PPROV LOW I	IRROR 'ED SAN	LEAR TE	EMPERE	ED GLAS					
GLC	-100 A	2" CLEAF S PER AF 2" ACID-I S PER AF	PPROV ETCHE	ED SAN	IPLES	GLASS						
N(DTES	S:										
ANI DIS WRI SHU ERF) SHAL CLOSE ITTEN JLDINE RONEOI	TION ON L NOT D IN WI CONSE R ASSL JS WOF ESE DR	BE U: HOLE NT OF JMES RK PEI	SED, C OR IN ⁻ DAVI NO RE RFORM	OPIED PART D SHU SPONS	, REPF WITH LDINE	RODUCI OUT R, INC Y FOR	ED . ANY				
BY CK												
REVISION												
). DATE												
ON DR/			< RGF					\leq				
	ENLARGED PLAN AND ELEVATION											
	1 AWN B				HECK							
_		N ВҮ #:			нес (Х-							
_		TE:										
S	HE			-		~						
	E-09											



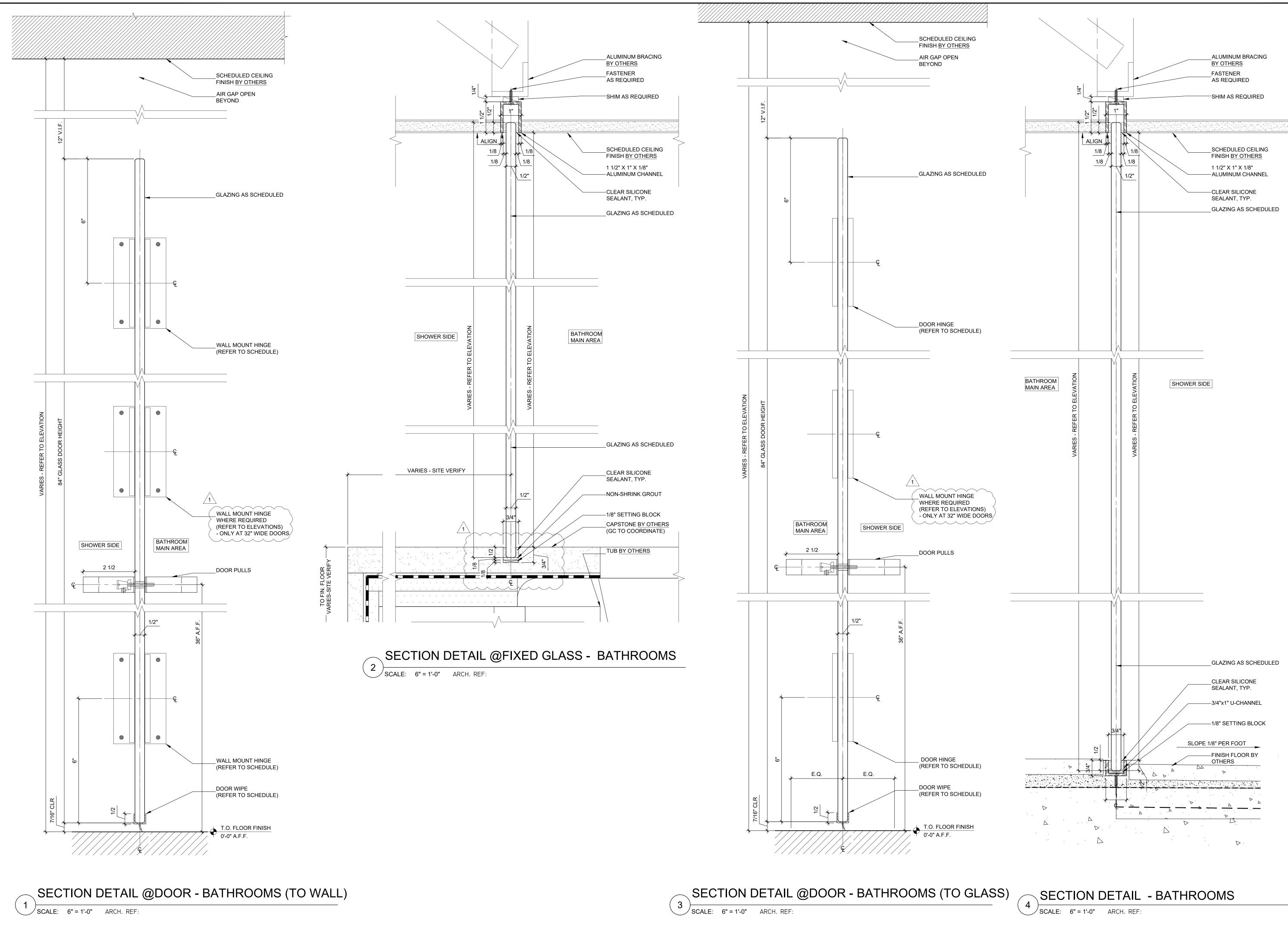



3 ELEVATION - MASTER BATHROOMS "SCHEME CT" SCALE: 3/4" = 1'-0" ARCH. REF:

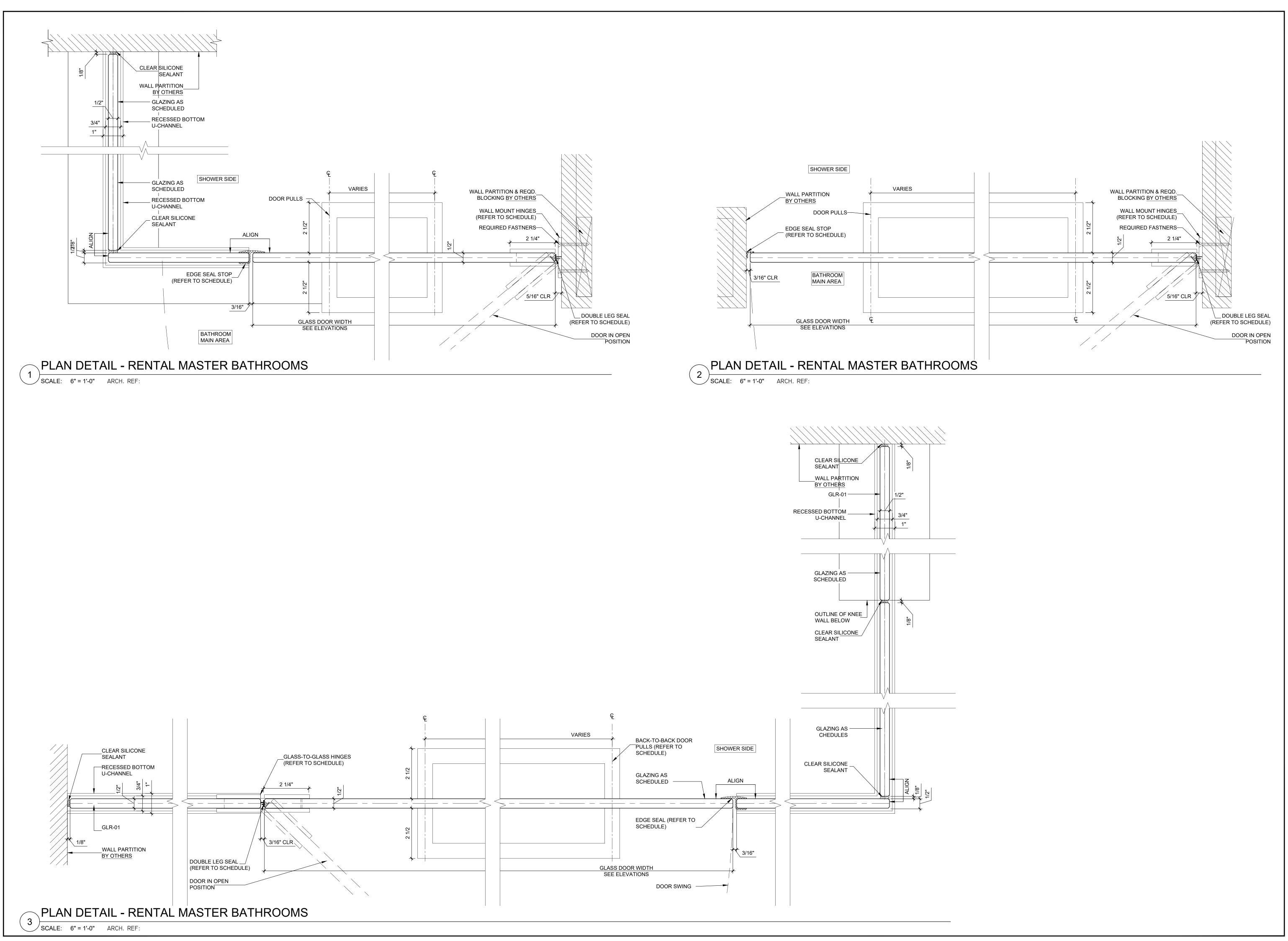
HARDWARE SET								
DOOR HINGE	CRL WALL MOUNTED VIENA SERIES HINGES (VIE037CH) IN POLISHED CHROME FINISH (2 REQ'D)							
	CRL 180° GLASS-TO-GLASS VIENA SERIES HINGE (VIE180CH) IN POLISHED CHROME FINISH (1 REQ'D)							
DOOR PULL	CRL SQ18x18CH DOOR PULLS IN POLISHED CHROME FINISH							
DOOR WIPE	CRL P661BR ULTRA CLEAR ONE-PIECE BOTTOM RAIL FOR 1/2" GLASS							
DOOR JAMB SEAL	CRL SDTDFT2 TRANSLUCENT DOUBLE FIN SEAL WITH TAPE							
GLC-100	1/2" CLEAR TEMPERED GLASS W/ POLISHED EDGES @ SHOWER DOOR & SIDELITES							
GLC-101	1/2" ACID ETCHED TEMPERED GLASS							

W/ POLISHED EDGES BETWEEN SHOWER & TOILET

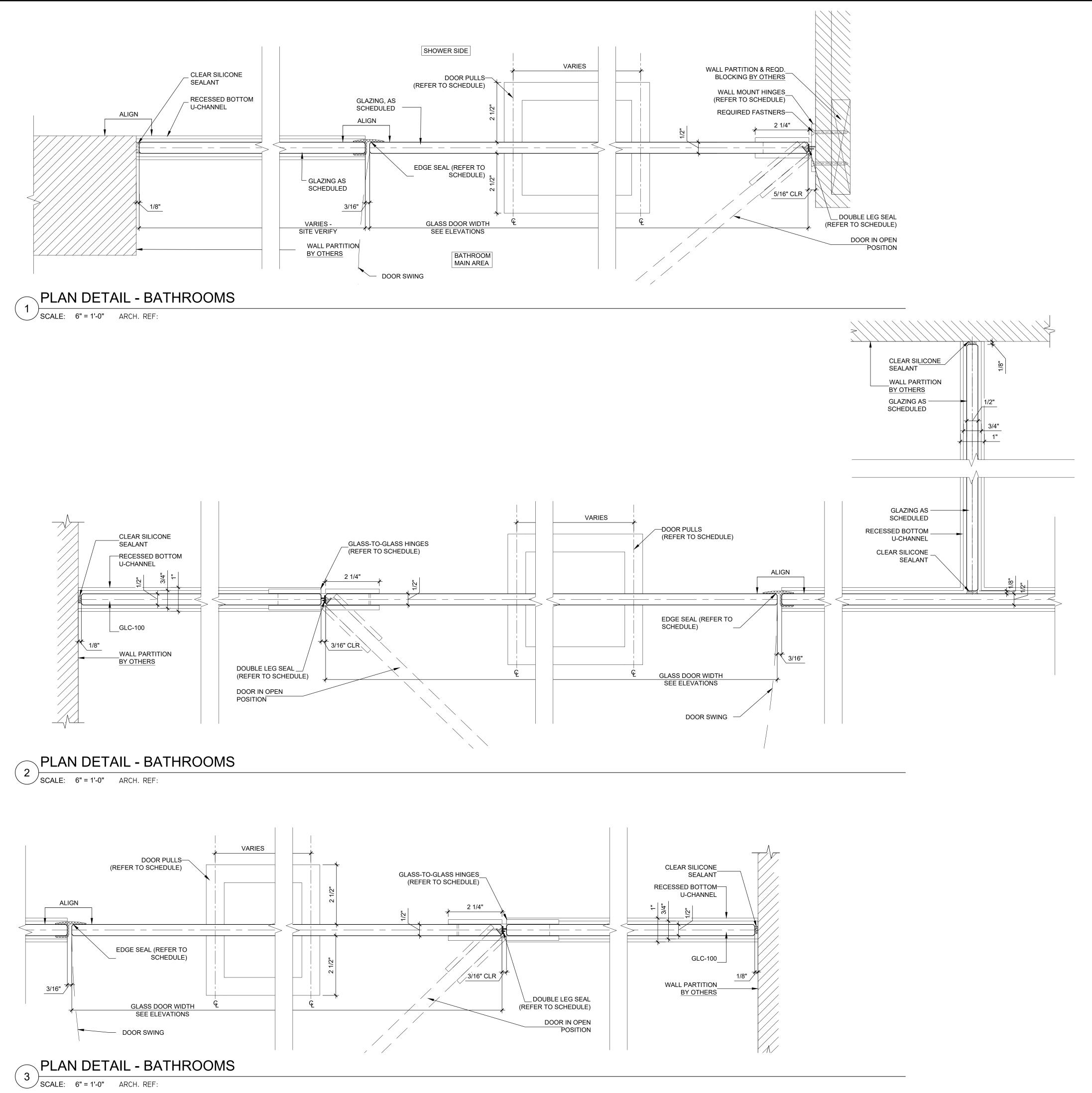
HULDINER INC. 35 IRVING AVENUE BROOKLYN, NEW YORK 11237 T:718.386.5200 F:718.417.7504 S PROJECT: PROJECT NAME PROJECT ADDRESS PROJECT ADDRESS ARCHITECT: ARCHITECT ARCHITECT ARCHITECT ADDRESS ARCHITECT ADDRESS ^{P:}PHONE # F: FAX # CONTRACTOR: CONTRACTOR CONTRACTOR ADDRESS CONTRACTOR ADDRESS ^{P:} PHONE # F[:] FAX # FINISHES: 1/4" CLEAR MIRROR POLISHED ALL 1/4" FROSTED MIRROR AS PER APPROVED SAMPLES 1/2"THICK LOW IRON CLEAR TEMPERED GLASS LR-01 AS PER APPROVED SAMPLES 1/2" CLEAR TEMPERED GLASS AS PER APPROVED SAMPLES 1/2" ACID-ETCHED TEMPERED GLASS AS PER APPROVED SAMPLES NOTES: INFORMATION ON THIS DOCUMENT IS PROPRIETARY AND SHALL NOT BE USED, COPIED, REPRODUCED DISCLOSED IN WHOLE OR IN PART WITHOUT WRITTEN CONSENT OF DAVID SHULDINER, INC. HULDINER ASSUMES NO RESPONSIBILITY FOR ANY RRONEOUS WORK PERFORMED BY OTHER TRADES AWING TITLE ENLARGED PLAN AND ELEVATION PROJECT MANAGER: PM CHECKED BY: CHECKED BY DRAWN BY: DRAWN BY JOB #: XXXX-XX DATE: --/--/---SHEET: E-11



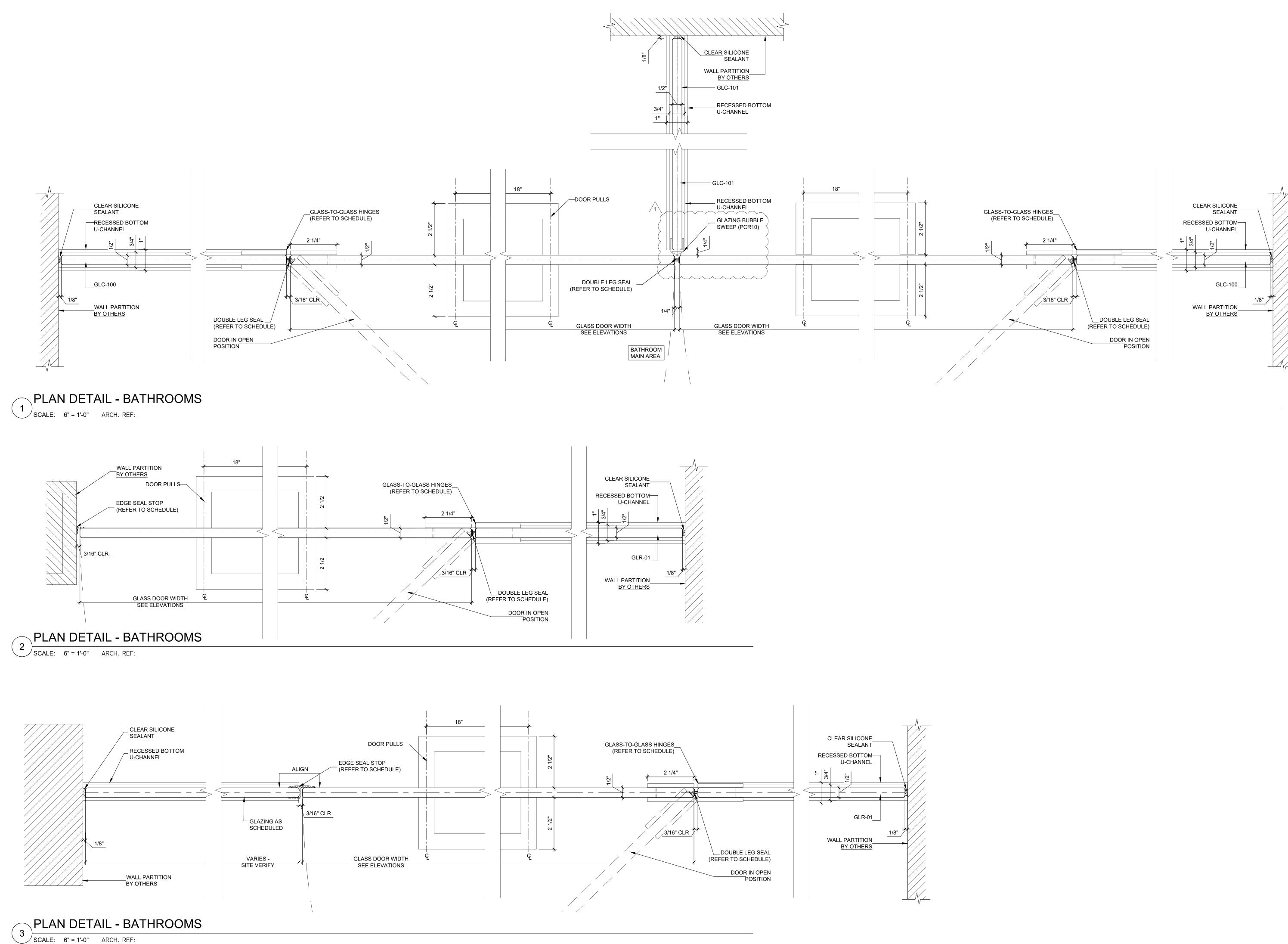


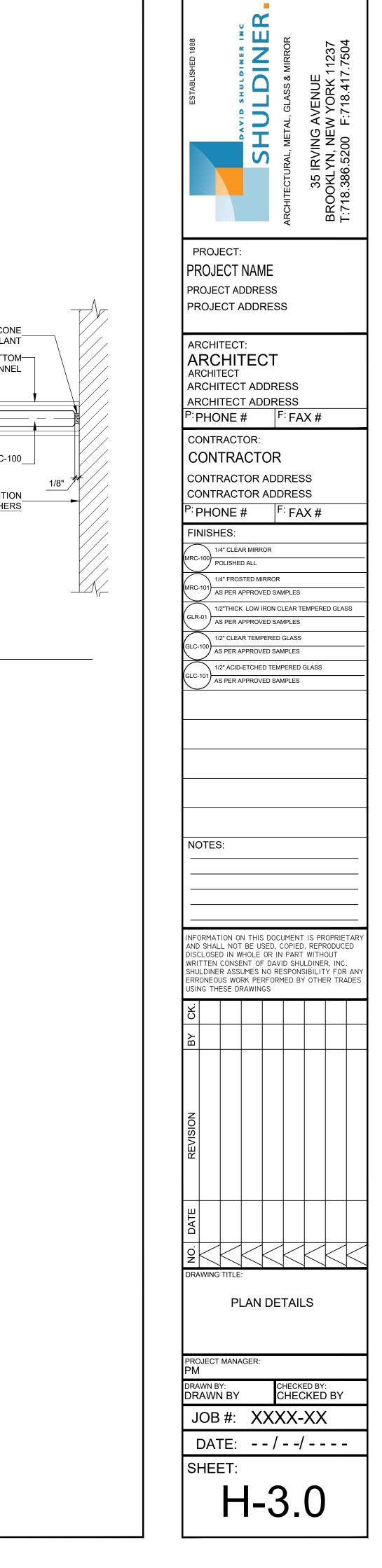


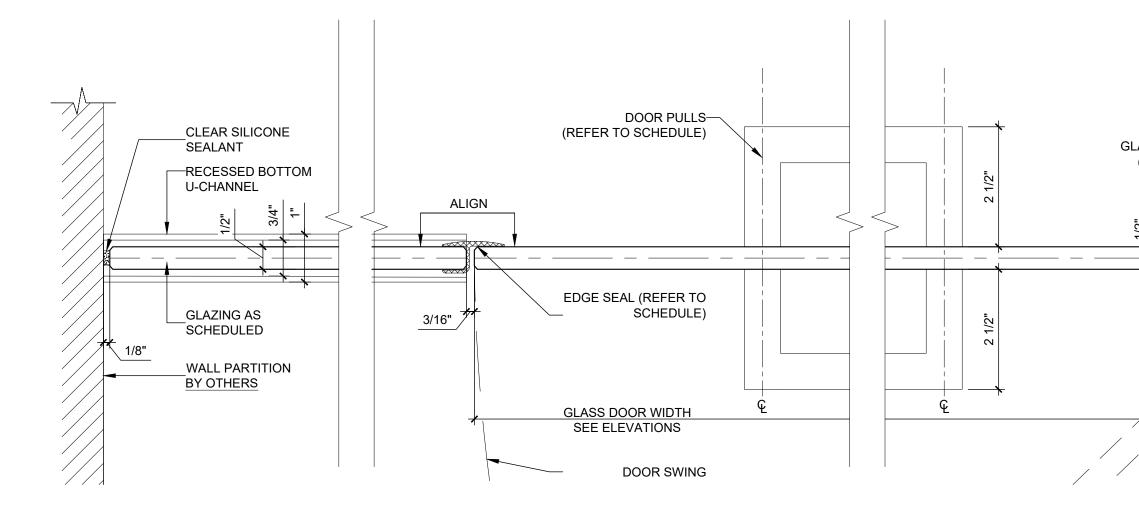
ESTABLISHED 1888					ARCHITECTURAL, METAL, GLASS & MIRROR	35 IRVING AVENUE	BROOKLYN, NEW YORK 11237 T-718 386 5200 E-718 417 7504			
PR PR	OJE	ECT: ECT CT AI	NAN Ddre	ESS	6					
AF AR AR P: P CO		TECT TEC TEC NE	T AD T AD T AD #	DRE DRE F		X #				
CO CO P: P	NTF NTF HO	RACT RACT	TOR TOR #	ADD ADD		S				
MRC-1 MRC-1 GLR-0 GLC-1	P(1/- 1/- 01 AS 01 AS 01 AS	DLISHE 4" FROS 5 PER A 2"THICK 5 PER A 2" CLEA 5 PER A	R TEM	(ED SAM IRON CI (ED SAM PERED	LEAR TE	EMPERE	ED GLAS	3S		
GLC-1	01)-	2" ACID S PER A				GLASS				
NO 	TES	S:								
AND DISCI WRIT SHUL ERRC	SHAL LOSEI TEN DINE	l not d in w conse r ass	BE U HOLE NT OF UMES RK PE	SED, C OR IN T DAVI NO RE RFORM	OPIED PART D SHU SPONS	, REPF WITH LDINE	OPRIE RODUCI OUT R, INC R, INC Y FOR ER TRA	ED		
BY CK.										
REVISION										
DATE										
DRA	DRAWING TITLE: PLAN DETAILS									
PM		MANA	GER:							
-	4WN	I BY		С	HEC	ED BY) BY			
		#:								
-		E:	-	- /	/	_	-			
SF	IEE		1-	.1	-	0				



ESTABLISHED 1888					ARCHITECTURAL, METAL, GLASS & MIRROR	35 IRVING AVENUE	BROOKLYN, NEW YORK 11237 T-718 386 5000 E-718 417 7504		
PF PR		ECT: ECT CT AI	NAN Ddre	ESS	S				
A AF AF P:F CC C C C	RC RCHIT RCHI PHO DNTF ONTF DNTF	TEC TEC NE RACT TRA RACT	T AC T AC T AC T AC T AC T OR: T OR: T OR	ODRE DDRE F OR ADD ADD	ESS FA	S S			
	PHO NISH	NE :	#	F	[:] FA	X #			
MRC	-100 P	4" CLEA OLISHEI 4" FROS	D ALL						
MRC-	-101 A	S PER A 2"THICK	PPROV	/ED SAM	LEAR TE	EMPERE	ED GLAS	S S	
GLC-		S PER A 2" CLEA S PER A	R TEM	PERED	GLASS				
GLC-	.101)	2" ACID S PER A				GLASS			
NC	DTES	S:							
_									
AND DISC WRI SHU ERR USIN	O SHAL CLOSE TTEN ILDINE CONEOU	ion oi L Not D IN W Conse R Assi JS Woi Ese Df	BE U HOLE NT OF UMES RK PE	SED, C OR IN F DAVI NO RE RFORM	OPIED PART D SHU SPONS	, REPF WITH LDINE SIBILIT	RODUCI OUT R, INC Y FOR	ED : ANY	
BY CK									
8									
REVISION									
DATE									
NO.			<	$\left<$	<	<	<	<	
DRAWING TITLE:									
ΡM		MANA Y:	GER:	С	HECK	ED BY	:		
DR	AWN	і вү #:		С	HEC	KED) BY		
		<i>π</i> . ΓΕ:							
S	HEE		-1	-2)	0			

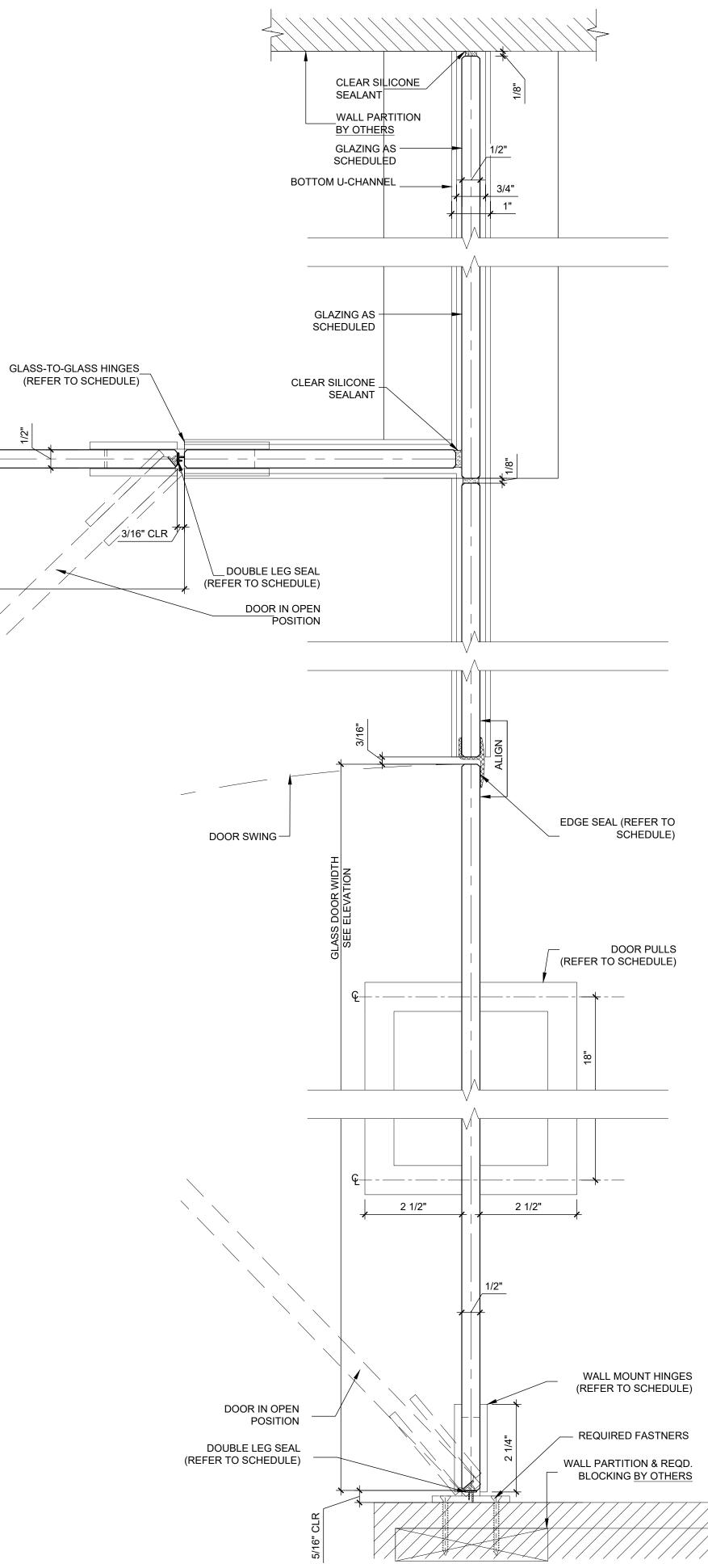








1 SCALE: 6" = 1'-0" ARCH. REF:



ESTABLISHED 1888					ARCHITECTURAL, METAL, GLASS & MIRROR	35 IRVING AVENUE	BROOKLYN, NEW YORK 11237 T·718 386 5200 E·718 417 7504	
PF PR		ECT: ECT CT AL	DDRE	ESS	8			
A AF AF P: F CC C	RC RCHIT RCHIT RCHIT PHO DNTF ONTF	TEC TEC NE RACT TRA	TEC TAD TAD TAD # "OR: COR:	ORE DRE F OR ADD	FA	s		
P: F	РНО	NE ;			RES			
	-100)	ES: 4" CLEA OLISHEI		ROR				
MRC	-101	4" FROS	STED M		//PLES			
GLR	-01) AS	2"THICK S PER A	PPROV	ED SAN	IPLES	EMPERE	ED GLAS	SS
GLC-	100 AS	2" CLEA S PER A 2" ACID-	PPROV	ED SAN	IPLES	GLASS		
GLC-	101)-	S PER A						
INFC AND DISC WRI	SHAL	TON OF	BE U HOLE	SED, C OR IN = DAVI	OPIED PART D SHU	, REPF WITH LDINE	RODUCI OUT R, INC	ED
ERR	ONEOL	R ASSI JS WOF ESE DF	RK PE	RFORM				
≺ CK.								
BY								
REVISION								
DATE								
NO	\langle	\langle	<	<	<	<	<	<
	_	TITLE: PL	_AN	DE ⁻	TAIL	S		
PM DRA	WN B	Y:		С	HECKI	ED BY	:	
_		і ВҮ #:	Х					
_		ſE:						•
SI	HEB		-	-4		0		